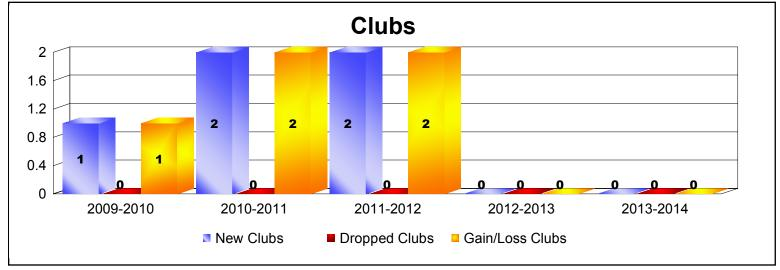
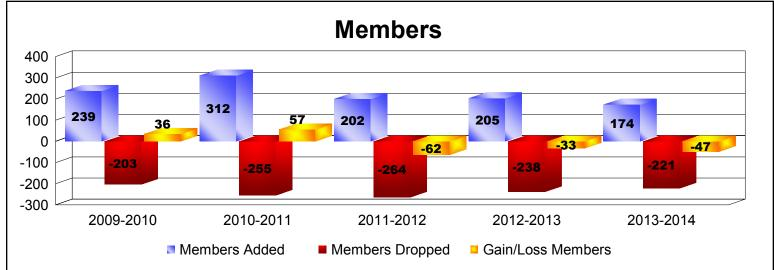
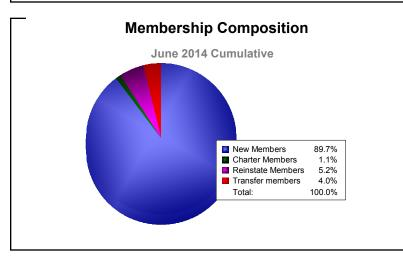
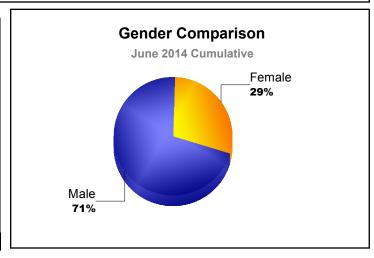
District 18 N As of June 2014 Cumulative

Year	New Clubs	Dropped Clubs	Gain/ Loss Clubs	New Members	Charter Members	Reinstate Members	Transfer Members	Total Member Added	Total Members Dropped	Gain/ Loss Members
2009-2010	1	0	1	194	38	6	1	239	-203	36
2010-2011	2	0	2	204	66	11	31	312	-255	57
2011-2012	2	0	2	133	56	7	6	202	-264	-62
2012-2013	0	0	0	186	0	12	7	205	-238	-33
2013-2014	0	0	0	156	2	9	7	174	-221	-47
Average	1	0	1	175	32	9	10	226	-236	-10









MBR0065 Page 1 of 1 9/2/2014 12:31:38PM